## LSP Life Sciences Fund

2.1%

-2.3%



€ 153 45

### Monthly Report February 2016

•

Performance	NAV of Fund	69,276,523

YTD	1 Month	3 Months	1 Year	2 Years	3 Years	Number of Shares	451,458
-27.6%	-11.4%	-27.8%	-28.0%	-5.2%	36.0%	Valuation Date	29/02/2016

## **Top-5 performers**Inception date: 27/04/2011

Lombard Medical
Spark Therapeutics
Spark Therapeutics
Domicile:
The Netherlands

3. Juno Therapeutics 10.6% Legal Structure: Dutch NV with variable capital

Listing: Euronext Amsterdam

Euronext code: LSP

NAV per Share

ISIN Code: NL0009756394

Bloomberg: LSP NA

#### **Investment strategy**

4. Kite Pharma

5. Cempra

The Fund's primary investment objective is to achieve capital appreciation by investing in a diversified, yet concentrated portfolio of publicly listed life sciences companies (including biopharmaceutical-, specialist pharmaceutical-, medical device-, drug delivery-, vaccine-and diagnostic companies). The majority of the Fund's portfolio will consist of European companies listed on one of the (main) European stock exchanges, with a market capitalization of below € 1 billion at the time of investment.

#### Manager's comments

The highly volatile and risk-off month of January, extended its reach into the month of February, leading to a low of the markets on February 11th. Particularly the biotech sector continued to be hard hit, with all major sector indices ending the month down. During the month, we have added two positions, Juno and Kite, two companies positioned at the forefront of developments within the immuno-oncology space. Both had fallen significantly year-to-date, creating an interesting entry point for both. The immune-oncology space has gained a lot of momentum over the past two years, driven by significant scientific advancements which have been made. Following a deep dive analysis of the space, we selected both companies as the ones two own in this space at this point in time. No changes were made to the rest of the portfolio.

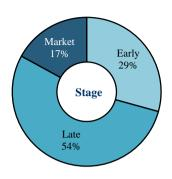
#### **Important information**

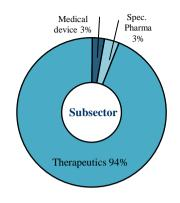
LSP Advisory B.V. (as Fund Manager) and the LSP Life Sciences Fund N.V. (the Fund) have a license and are registered pursuant to the Dutch Act on Financial Supervision and are supervised by the Stichting Autoriteit Financiële Markten (Dutch Authority for the Financial Markets) and De Nederlandsche Bank N.V. (the Dutch Central Bank). This presentation is solely for information purposes and is not intended as advice in any way. The Fund Manager and the Fund cannot be held liable or responsible for the content of this presentation. Potential investors are advised to contact their investment- and fiscal advisor prior to taking an investment decision. There are risks involved in the investment. The value of the investment can fluctuate. Results achieved in the past offer no guarantee for the future. A Key Investor Information Document is also available for this product with information about the product, the costs and the risks involved. Read it before you invest in the product. The prospectus and the Key Investor Information Document of the LSP Life Sciences Fund can be downloaded via www.lspvc.com/funds/public.html

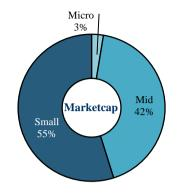
# LSP Life Sciences Fund



## Portfolio breakdown







Company	Stage	Subsector	Marketcap	%
Ablynx	Early	Therapeutics	Small	11.3%
Galapagos	Late	Therapeutics	Mid	10.9%
Cempra	Late	Therapeutics	Small	9.3%
Morphosys	Late	Therapeutics	Mid	9.1%
uniQure	Market	Therapeutics	Small	7.6%
Circassia Pharmaceuticals	Late	Therapeutics	Mid	7.1%
Spark Therapeutics	Late	Therapeutics	Small	6.1%
Ascendis Pharma	Early	Therapeutics	Small	4.9%
Juno Therapeutics	Early	Therapeutics	Mid	4.7%
Kite Pharma	Early	Therapeutics	Mid	4.5%
Forward Pharma	Late	Therapeutics	Small	4.0%
Neurocrine Biosciences	Late	Therapeutics	Mid	3.4%
Egalet	Market	Specialty Pharma	Small	3.0%
Relypsa	Market	Therapeutics	Small	2.8%
ProQR Therapeutics	Early	Therapeutics	Small	2.0%
Sphere Medical	Market	Medical Device	Micro	1.4%
Lombard Medical	Market	Medical Device	Micro	1.1%