

LSP Life Sciences Fund N.V.

Annual Report 2019



LSP LIFE SCIENCES FUND N.V.

Annual Report 2019

Visiting address

Johannes Vermeerplein 9 1071 DV Amsterdam The Netherlands

Website

www.lspvc.com/funds/public.html

Fund Manager

LSP Advisory B.V. Johannes Vermeerplein 9 1071 DV Amsterdam The Netherlands

Legal and Tax advisor

Clifford Chance LLP Droogbak 1a 1013 GE Amsterdam The Netherlands

Fund Agent and Administrator

KAS BANK N.V. De Entree 500 1101 EE Amsterdam The Netherlands

Custody Bank

KAS BANK N.V. De Entree 500 1101 EE Amsterdam The Netherlands

Depositary

KAS BANK N.V. (previously KAS Trust & Depositary Services B.V.) De Entree 500 1101 EE Amsterdam The Netherlands

Auditor

KPMG Accountants N.V. Laan van Langerhuize 1 1186 DS Amstelveen The Netherlands

CONTENTS

PROFILE	4
DIRECTOR'S REPORT	6
SUPERVISORY BOARD REPORT	10
KEY FIGURES	11
BALANCE SHEET on 31 December 2019	12
PROFIT AND LOSS ACCOUNT for the year 2019	13
CASH FLOW STATEMENT for the year 2019	14
SELECTED NOTES TO THE ANNUAL REPORT	15
OTHER INFORMATION	34
INDEPENDENT AUDITOR'S REPORT	35
STATEMENT OF THE DEPOSITARY	44

PROFILE

General information

LSP Life Sciences Fund N.V. (the Fund) is a public company with the status of an investment company with variable capital organised and established under the laws of the Netherlands on 18 April 2011. The Fund has its statutory seat in Amsterdam, the Netherlands and is registered at the Trade Register of the Chamber of Commerce in Amsterdam under file number 52545474. The Fund is an open-end investment fund listed on Euronext Amsterdam. The Fund qualifies as a tax-exempt investment fund within the meaning of article 6a of the Dutch corporate income tax act. Accordingly, the Fund is not subject to Dutch corporate income tax.

Investment strategy

The Fund's primary investment objective is to achieve capital appreciation by investing in a diversified, yet concentrated portfolio of publicly listed life sciences companies (including biopharmaceutical, specialist pharmaceutical, medical device, drug delivery, vaccine and diagnostic companies). The majority of the Fund's portfolio will consist of European companies listed on one of the (main) European stock exchanges, with a market capitalization of below Euro 2.5 billion at the time of investment. The Fund Manager believes that in particular this sub-segment of companies – generally referred to as the small- and midcap segment – offers great potential for value growth. Typically, these companies will have developed a suite of innovative technologies that offer benefit over existing technologies and approaches. In addition, these companies have frequently established a product development pipeline that consists of therapeutics that have the potential to offer clinical benefit to a large and/or underserved market. The Fund intends to specifically target those companies that are projected to realize important clinical, regulatory or commercial milestones, value-enhancing partnerships and/or offer M&A potential. By doing so, the Fund expects to benefit from the value increases that frequently accompany the announcement of such milestones, partnerships or M&A transactions.

Sustainable and responsible investing (SRI)

Sustainable and responsible investing means giving due consideration to environmental, social and governance (ESG) investment risks and opportunities – the pillars of the Sustainability model. The Fund uses these Sustainability measures, combined with more traditional methods of financial and company evaluation methods, to identify the very best investment opportunities.

The due diligence process of the Fund is structured and well-validated in the selection of companies with the 'best-in-class' approach within sub-sectors of our target market. On a macro level, an assessment is performed of the key need for the products which are the core assets of the company, the competitive environment in which the companies operate as well as of potential future developments which may impact the sustainability of the company's approach. On a company specific level, the key medical benefits of each of the products within the portfolio and their potential social and environmental impact are analysed. Furthermore, the quality of management and their approach to corporate governance issues which may impact the company's reputation and investor confidence are reviewed as part of the due diligence process.

By focusing on sustainable investments in life sciences companies, the Fund believes that its investments help to support the development of all manner of medical innovation which could promote a better quality of life and increase life expectancy. In developing drugs, vaccines and other solutions for unmet medical needs or expanding the availability of medications, companies within the life sciences sector help to keep people healthier for longer, thereby improving productivity through reduced sick leave and reducing the burden on the healthcare system and society.

Fund Governance

The Fund is managed by LSP Advisory B.V. as sole managing director of the Fund. LSP Advisory B.V. is a wholly owned subsidiary of LSP Advisory Group B.V.

The Fund Manager is responsible for the entire management of the Fund in accordance with the provisions of the Fund's organizational documents and applicable laws. The core investment team of the Fund Manager consists of two individuals - Mark Wegter and Geraldine O' Keeffe - who have complementary investment skills and backgrounds relevant to the Fund's business.

The investment team receives full support from the in-depth industry knowledge of the entire cross-Atlantic and pan-European LSP organization. The Fund Manager is further supported by LSP's established, global network of advisors and experts who bring specific expertise essential for performing in-depth due diligence on potential and existing investee companies.

The Fund Manager has been granted a license pursuant to Article 2:65 of the Dutch Financial Markets Supervision Act (Wft) by the Authority for the Financial Markets on 12 April 2011. With the Alternative Investment Fund Managers Directive (AIFMD) that came into force on 22 July 2014, this license has been converted into an AIFM license by legislative decree.

The Supervisory Board of the Fund comprises of Pauline Bieringa and Onno Paymans, both having relevant expertise on the Fund's business. The principal duties and responsibilities of the Supervisory Board include (i) the supervision of the management of the Fund as performed by the Fund Manager as well as to supervise the general course of affairs of the Fund, and (ii) resolving any conflict of interest situation the Fund is involved in.

DIRECTOR'S REPORT

Investment Performance

As per the end of December 2019, the Fund has been operational for over eight and one-half years and has shown strong performance over that period. As there is no relevant index for the European healthcare sector, let alone for our small- & mid-cap biotechnology subsegment - we tend to look at several indices to assess the general healthcare market trends, such as the Nasdaq Biotechnology Index, the MSCI World Healthcare Index, the STOXX 600 Healthcare Index amongst others. In all cases, when comparing performances, one needs to compromise either on geography, market cap, concentration, sector, segment or any combination thereof. Looking at the Nasdaq Biotech Index or the NBI: after a relatively good start, the biotech market started trailing the general stock market as of mid-April, leading to an underperformance until early October of the year. At that point, the NBI was flat for the year. Then, in the last 2.5 months of the year, the NBI rebounded significantly, gaining some 25%. The MSCI World Healthcare Index showed a somewhat similar pattern, although less volatile of course. The Net Asset Value per share of the LSP Life Sciences Fund moved from Euro 214.48 as at 31 December 2018 to Euro 231.30 (plus 7.8%) as at 31 December 2019. The Fund thus recorded a profit for the period of Euro 6.6 million compared to a loss of Euro 6.8 million in the prior year. The relatively modest gain is attributable to a relative underperformance of some of the Fund's largest holdings, none of which had negative developments to report. As outlined in the prospectus, the Fund aims to provide absolute return for its investors. The Fund Manager is of the opinion that there is no proper benchmark available, which can be used to evaluate the Fund's performance. Therefore, no comparative benchmark data is presented in this report. Importantly, we focus to a lesser extent on short term investment opportunities and remain true to our strategy of building a balanced portfolio with investments that offer upside in the mid- to long term (on average 1 to 2 years). Our portfolio primarily holds investments in companies that have a market cap below Euro 1 billion. As at 31 December 2019 the value of the portfolio amounted to Euro 58.1 million holding 16 names (2018: Euro 71.1 million and 20 names).

The portfolio consists exclusively of equity (-derived) positions in listed life sciences companies that jointly provide a balanced - yet concentrated - exposure to the sector. Investments have been spread across clinical stage of development, disease area, geography, field of technology and business model. The majority of the investments in the period were in the area of drug development, combined with investments in innovative diagnostics, medical devices and specialty pharma companies. Equity stakes were predominantly below 5% of the portfolio company's outstanding capital, the exact size depending on company specific factors such as liquidity, market capitalization, timing of expected news flow and long-term outlook. Holding periods consequently varied. The monthly reports of the Fund that are published on the Fund's website lists the top-5 best performing stocks of the respective month.

Alternative Investment Fund Managers Directive

The Fund Manager has implemented the Alternative Investment Fund Managers Directive (AIFMD) that came into force on 22 July 2014. Furthermore, it has appointed KAS BANK N.V. (previously KAS Trust & Depositary Services B.V). as Depositary for the Fund in accordance with the directive. The Depositary is responsible for the (i) the safekeeping of the Fund's assets, and (ii) the oversight and supervision of the Fund and the management of the Fund by the Fund Manager. The Depositary has delegated its day-to-day custody tasks to KAS BANK N.V. The depositary remains liable towards the Fund for loss of assets of which the custody has been delegated to KAS BANK N.V. or another third party. The Depositary can only discharge itself from such liability if all the requirements of article 21(13) or 21(14) of the AIFMD are met.

Fund's risk management

The Fund has exposure to market risks, liquidity risk, credit risk, counterparty risk and operational risks, including preservation and legal and tax compliance risks. The Fund Manager applies a comprehensive process based on qualitative and quantitative risk measures to assess the risks of the Fund entailing a standard monitoring process which consists of pre-defined monitoring items and cycles. The overall exposure of the Fund is calculated by means of the Value-at-Risk (VaR) methodology. A detailed description of the Fund's risk management is provided on pages 29-32 of this report.

Fund policy regarding voting rights and voting conduct

The Fund Manager will actively exercise, or deliberately refrain from exercising, voting rights attached to the Fund's shares in its portfolio companies. The Fund Manager will determine the manner in which voting rights are being exercised on a case-by-case basis, but at all times in the best interests of the Fund and the investors of the Fund. During 2019 the Fund Manager has not exercised its voting rights.

Human resources

The Fund does not employ any personnel. The management of the Fund is entrusted to the Fund Manager. A detailed description of the remuneration of the Fund Manager is provided on pages 27-28 of this report.

Administrative organization and internal controls

The Fund Manager and the Fund have documented the administrative organization and internal controls in accordance with the Dutch Financial Markets Supervision Act (Wft) and the Decree on Market Conduct Supervision of Financial Business (Bgfo). During the reporting period we have reviewed the various aspects of our operations. Our review did not find anything that would lead us to conclude that the administrative organization and the system of internal controls as referenced in article 121 of the Bgfo does not satisfy the requirements as laid down in the Bgfo and related regulations. Furthermore, we did not find that the administrative organization and internal controls are ineffective or that they do not operate in accordance with their description.

Based on the above, we declare as Fund Manager of the LSP Life Sciences Fund N.V. that we are in possession of a description of the administrative organization and internal controls in accordance with Article 121 of the Bgfo, which fulfils the requirements of the Bgfo. We also state with a reasonable degree of certainty that the administrative organization and the system of internal controls were effective and operated in accordance with its description during the reporting period.

The director of LSP Life Sciences Fund N.V. confirms to the best of its knowledge that:

- the financial statements for the year 2019 have been prepared in accordance with the statutory provisions of Part 9, Book 2 of the Netherlands Civil Code as well as the Dutch Act on Financial Supervision and give a true and fair view of the assets, liabilities and financial position of LSP Life Sciences Fund N.V. as at 31 December 2019 and of its result for the period then ended;
- the report includes a fair review of the key developments of the Fund during the period and the effects thereof on the annual report, together with the principal risks and uncertainties of upcoming six months;
- the report provides adequate disclosure of the principal transactions with related parties.

Outlook

For the LSP Life Sciences Fund it was a year of some companies that did very well (Amarin, Galapagos, argenx, uniQure amongst other) and some that have (so far) been underperforming (Cocrystal, CytomX, Obseva, Marinus), to end the year with a net return of +7.8%. Although we would have wished to see a higher return for the year (as we do every year in fact, no matter the number), we know that investing in this sector, carries volatility risk in the short term. Certain periods will be better than others. So, what do we expect for 2020? Clearly, we will be facing challenges. Still, at the end of the day we simply endeavour to invest in some of the most innovative, well-financed and well-run smallto-mid-cap companies in the life sciences sector. This does involve taking risk, which we try to mitigate by applying stringent investment criteria and following an intense due diligence process for every investment we make. An important component of that process is to assess the likelihood of certain clinical trials to read out positively in terms of safety and efficacy. Companies in our sector – both big and small - are required to run clinical trials because that is the only way to know for sure if a drug is safe and effective. Our society demands this and rightfully so. Looking back over our 12-year track record that includes managing both separately managed accounts and the LSP Life Sciences Fund, we have averaged a larger than 70% success rate of picking the winners. This has contributed to our entire track record of returning over +500% since 2010. In fact, since 2007, our total return adds up to more than +850%. Over the entire period 2007 - 2019 we have had some years in which we underperformed - the performance in 2016 was negative - but also many great years where we outperformed. Clearly, our most important message to our investors – and to investors in general - is that investing in biotech is not a short-term game - drug development takes time and there will be both breakthrough successes and disappointments along the way. We have identified a number of themes that we believe are particularly interesting and will be offering significant investment potential for us. These include Gene Therapy, Gene Editing, Cell Therapy, Precision Medicine, Auto-Antibodies and other. Importantly, we remain as committed as ever to select for the most promising innovations in healthcare for the years to come with a view to generating solid returns for our investors as we have done over the past.

LSP LIFE SCIENCES FUND N.V. **ANNUAL REPORT 2019**

Disclosure in respect of COVID-19 virus

Economic expectations and prospects for capital markets have been revised sharply downwards in the first quarter of 2020 due to the spread of the COVID-19 (commonly referred to as 'Corona') virus. Extensive measures have been taken worldwide to contain the virus. It is clear that these measures will have a huge impact on the economy. Stock markets have fallen by more than 20% worldwide and major interest rates have fallen. Central bankers and governments have announced measures to mitigate the economic impact of the COVID-19 virus. The further course of the virus will determine how long the measures will remain in effect. These developments have a major impact on society and economies. This will undoubtedly affect the Fund's financial position and results by 2020. This mainly relates to instruments that are valued at fair value (such as investments). The Director follows developments closely. Given the uncertainties and successive developments, the Director cannot yet provide a reliable estimate of the quantitative impact for the Fund.

The director

LSP Advisory B.V.

Mark Wegter

Geraldine O'Keeffe

LSP LIFE SCIENCES FUND N.V. ANNUAL REPORT 2019

SUPERVISORY BOARD REPORT

In accordance with the Fund documents, the Supervisory Board of the Fund meets at least quarterly and at such times

as the Supervisory Board or the directors of the Fund Manager deem necessary. During the year 2019, the Supervisory

Board held 4 regular meetings together with the directors of the Fund Manager.

During these meetings the Supervisory Board has discussed a wide range of subjects including the investment strategy

and investment performance, the Fund's operations, human resources and the interaction with third party service

providers (e.g. depositary, custodian, fund agent, fund administrator and brokers), the principles of fund governance,

compliance and regulatory related matters as well as the monitoring and adherence to the investment restrictions and

the Socially Responsible Investment practices and procedures of the Fund.

Furthermore, the Supervisory Board has monitored the financial reporting process, the effectiveness of the internal

controls and the risk management of the Fund.

To comply with best practice provision of the Dutch Corporate Governance Code, the Supervisory Board conducted

a self-assessment during the reporting period. The self-assessment related to the Supervisory Board and its individual

members, and covered a number of criteria, including performance, composition, committee structure, compensation,

responsibilities, roles, meetings, preparation and communication. The overall conclusion of this self-assessment found

that the Supervisory Board had performed well.

The Supervisory Board declares that all of its members were independent of one another as well as in respect of the

Fund and the Fund Manager.

Pauline Bieringa (chair)

Onno Paymans

KEY FIGURES

(in thousands of Euro's, except per share data)

	2019	2018	2017	2016	2015
Net Asset Value	58,502	71,477	75,028	59,783	94,948
Number of shares outstanding	252,924	333,247	319,169	352,971	448,036
Net Asset Value per share	231.30	214.48	235.07	169.37	211.92
Share price performance	7.8%	-8,8%	38.8%	-20.1%	15.0%
Net Result	6,626	-6,848	21,646	-18,267	10,315
Ongoing charges figure (OCF)	1.97%	1.92%	2.01%	1.92%	1.92%
Performance fee figure ¹	0.00%	0.00%	2.77%	0.00%	3.57%
Turnover Ratio	145%	239%	360%	237%	166%

¹⁾ The performance related fees expressed as a percentage of the Fund's average Net Asset Value (NAV)

BALANCE SHEET on 31 December 2019

(in thousands of Euro's, before appropriation of the result)

	Note	31 December 2019	31 December 2018
Assets			
Investments	1		
Investments in securities		58,060	71,123
Receivables			
Amounts receivable		45	159
Other assets	2		
Cash accounts		2,633	45,343
Total assets		60,738	116,625
Liabilities and shareholders' equity			
Shareholders' equity	3		
Issued share capital		253	333
Share premium		9,142	28,663
Other reserves		42,481	49,329
Unappropriated result		6,626	-6,848
		58,502	71,477
Current liabilities	4		
Creditors and accrued expenses		397	371
Cash accounts		1,839	44,777
		2,236	45,148
Total liabilities and shareholders' equity	_	60,738	116,625
Net Asset Value per share		231.30	214.48

PROFIT AND LOSS ACCOUNT for the year 2019

(in thousands of Euro's)

	Note	31 December 2019	31 December 2018
Income from investments			
Dividends on securities			11
Income from lending		49	
C		49	11
Realized movements in investments and other assets	5		
Realized movements on securities		-263	15,277
Unrealized movements in investments and other assets	5		
Unrealized movements on securities		10,942	-16,886
Currency results on cash accounts	_	-1,417	-2,342
		9,525	-19,228
Expenses			
Management costs	6	1,008	1,232
Depositary costs	7	131	124
Fund operational costs	8	177	201
Interest expenses on cash accounts		1,369	1,351
		2,685	2,908
Result for the period	_	6,626	-6,848

CASH FLOW STATEMENT for the year 2019

(in thousands of Euro's)

	31 December 2019	31 December 2018
Cash flows from investment activities		
Net result	6,626	-6,848
Realized movements in investments and other assets	263	-15,277
Unrealized movements in investments and other assets	-9,525	19,228
Purchase of investments and other assets	-54,380	-96,195
Sale of investments and other assets	78,122	97,474
Change in amounts receivable	114	-154
Change in current liabilities	-42,912	-2,979
	-21,692	-4,751
Cash flows from financial activities		
Issue of shares	7,880	25,168
Redemption of shares	-27,481	-21,871
Total cash flows from financial activities	-19,601	3,297
Currency results on cash accounts	-1,417	-2,342
Net increase for the period	-42,710	-3,796
Opening balance	45,343	49,139
Closing balance	2,633	45,343
	-42,710	-3,796

SELECTED NOTES TO THE ANNUAL REPORT

General

LSP Life Sciences Fund N.V. (the Fund) is a public limited liability company with the status of an investment company with variable capital organised and established under the laws of the Netherlands on 18 April 2011. The Fund has its statutory seat in Amsterdam, the Netherlands. The Fund is an open-end investment fund listed on Euronext Amsterdam. The Fund is managed by LSP Advisory B.V. as sole managing director of the Fund.

The purpose of the Fund is to achieve capital appreciation by investing in a diversified, yet concentrated portfolio of publicly listed life sciences companies (including biopharmaceutical, specialist pharmaceutical, medical device, drug delivery, vaccine and diagnostic companies).

The Fund qualifies as a tax-exempt investment fund within the meaning of Article 6a of the Dutch Corporate Income Tax Act. Accordingly, the Fund is not subject to Dutch corporate income tax.

Accounting principles

General

The financial year of the Fund corresponds to the calendar year. This report has been prepared in accordance with generally accepted accounting principles in the Netherlands, and in compliance with the financial reporting requirements included in Part 9, Book 2 of the Netherlands Civil Code as well as the Dutch Act on Financial Supervision.

The functional currency of the Fund is Euro and the financial statements are presented in thousands of Euro's except per share data.

Unless specifically specified otherwise the Fund applies the historical cost convention less any value adjustments deemed necessary. Furthermore, the accrual method of accounting has been applied which means that income and expenses are recognised in the period to which they relate rather than the period in which they have been paid or received.

Going concern

These financial statements have been prepared on the basis of the going concern assumption.

Foreign currency translation

Unless otherwise stated, assets and liabilities denominated in foreign currencies are translated into the Fund's reporting currency at the exchange rates at closing date. Revenues and expenses denominated in foreign currencies are translated into Euro's at rate prevailing at the transaction date. Resulting currency exchange differences are taken into the Profit and Loss account under currency results.

The exchange rates at 31 December 2019, in Euro	
United States Dollar	0.89087
Swedish Crown	0.09517

Asset and Liabilities

Assets and liabilities are measured at nominal value, unless otherwise measured in the further principles. An asset is recognised in the balance sheet when it is probable that the expected future economic benefits that are attributable to the asset will flow to the Company and the asset has a cost price or value of which the amount can be measured reliably. Assets that are not recognised in the balance sheet are considered as off-balance sheet assets. A liability is recognised in the balance sheet when it is expected that the settlement of an existing obligation will result in an outflow of resources embodying economic benefits and the amount necessary to settle this obligation can be measured reliably. Provisions are included in the liabilities of the Company. Liabilities that are not recognised in the balance sheet are considered as off-balance sheet liabilities.

Investments

Securities

Investments are recorded at their fair value. The Fund only has investments in listed securities for which fair value is determined at their closing price on the valuation date on the relevant exchanges. Transaction costs in respect of purchase and sale of investments are included in unrealized and realized movements in investments.

Securities lending

Securities of which the legal ownership is transferred for a specific period under a securities lending transaction, continue to be recognized in the Company's balance sheet during this period, because the economic benefits and costs - in the form of investment income and changes in value - are for the account and risk of the Company.

The method of accounting of collateral received in connection with securities lending depends on its nature. If collateral is received in the form of securities, this is not recognized in the balance sheet of the Company, since the economic benefits and disadvantages associated with the collateral are for the account and risk of the counterparty. When collateral is received in the form of cash, it is recognized in the balance sheet of the Company, because in that case the economic benefits and costs are for the account and risk of the Company. In recognition of the fact that the holder of the instrument retains the right to sell back the instrument, it is classified as equity in accordance with RJ 290.808.

Receivables and other assets

Other receivables are carried at amortised cost on the basis of the effective interest method, less impairment losses.

Cash and cash equivalents

Cash and cash equivalents are stated at nominal value. If cash and cash equivalents are not readily available, this fact is taken into account in the measurement.

Share premium account

This reserve originates from the issue and redemption of shares over and above their nominal value.

Current liabilities

Current liabilities and other financial commitments are stated after their initial recognition at amortised cost on the basis of the effective interest rate method.

Profit and Loss account

Income and expenses are accounted for in the period to which they relate.

Realized movements in investments and other assets

Realized movements in investments and other assets consist of gains or losses on securities and derivate positions that have been sold during the reporting period.

Unrealized movements in investments and other assets

Unrealized movements in investments and other assets consist of gains or losses on securities and derivate positions that are (still) in the portfolio at the end of the reporting period.

Income

Dividends are recognised on an ex-dividend date basis. Dividend income is recognised net of dividend withholding tax as the fund cannot reclaim dividend tax paid from the tax authorities. If the Fund elects to receive a stock dividend in lieu of a cash dividend, an amount equal to dividends not received is included in income. When the Fund receives a stock dividend when there is no cash alternative, an amount equal to the nominal value of the shares issued is included in income to the extent that such stock dividend is regarded as revenue for Dutch tax purposes.

Expenses

Expenses are dealt with on an accrual basis. All expenses are charged to the Profit and Loss account.

Cash Flow statement

The Cash Flow statement is prepared by using the indirect method.

Notes to balance sheet

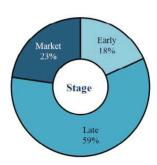
1. Investments	31 December 2019	31 December 2018
Securities		
Market value beginning of period	71,123	74,011
Purchases	54,380	96,195
Sales	-78,122	-97,474
Unrealized price movements	11,831	-19,056
Unrealized currency movements	-889	2,170
Realized price movements	-2,085	15,680
Realized currency movements	1,822	-403
Market value at end of period	58,060	71,123

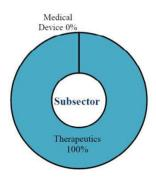
Securities lending

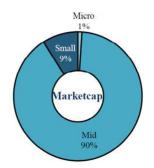
The Fund may make use of securities lending transactions for the purposes of generating additional income. The Fund is permitted to lend securities up to a maximum of 100% of its total assets. Securities lending transactions will only be carried out with KAS Bank N.V. as counterparty which is a reputable financial institution. The Fund has lent out Euro 19,643 thousand of securities and received in return Euro 20,035 thousand of securities as collateral as per below breakdown.

Security type	Issuer	Security	Market value
Government bond	France Republic	FR0000571218 5.5 FCE OAT 29	10,018
Government bond	Federal Republic of Germany	DE0001102457 0.25 BRD 28 BDS	10,017
			20,035

The Fund's investments are classified according to stage, subsector and market capitalization. The breakdown of the Fund's portfolio per 31 December 2019 is shown below.







Stage		
at year end	2019	2018
Early Stage	23%	23%
Late Stage	59%	59%
Market	18%	18%

Subsector at year end	2019	2018
Therapeutics	100%	100%
Medical Device	-	-
Specialty Pharma	-	-

Marketcap at year end	2019	2018
Microcap	1%	5%
Smallcap	9%	34%
Midcap	90%	61%

Portfolio breakdown

The below table shows the portfolio breakdown of the Fund grouped per company as a percentage of the total Fund's Net Asset Value.

Company	Stage	Subsector	Marketcap	%
Amarin Corp	Market	Therapeutics	Mid	15.1%
Uniqure	Late	Therapeutics	Mid	14.7%
argenx	Late	Therapeutics	Mid	11.7%
Galapagos	Late	Therapeutics	Mid	11.3%
Evotec	Early	Therapeutics	Mid	7.7%
Morphosys	Market	Therapeutics	Mid	7.5%
Oncopeptides	Late	Therapeutics	Mid	5.4%
Biohaven Pharmaceutical	Late	Therapeutics	Mid	5.4%
FibroGen	Late	Therapeutics	Mid	4.1%
Bluepint Medicines	Late	Therapeutics	Mid	4.0%
CytomX Therapeutics	Early	Therapeutics	Small	3.5%
Precision BioSciences	Early	Therapeutics	Small	2.5%
Fate Therapeutics	Early	Therapeutics	Mid	2.3%
ObsEva	Late	Therapeutics	Small	1.8%
Eloxx Pharmaceuticals	Early	Therapeutics	Small	1.1%
Cocrystal Pharma	Early	Therapeutics	Micro	1.0%
				99.2%

2. Other assets

Cash accounts

The cash at banks are held with KAS BANK N.V. and are available on demand.

3. Shareholders' equity

The authorized share capital of the Fund is Euro 1,000,000 and is divided in 1,000,000 shares with a par value of Euro 1.00 each. The number of issued shares at 31 December 2019 amounts to 252,924.

Issued share capital	31 December 2019	31 December 2018
Balance at beginning of period	333	319
Issued	35	99
Redemption	-115	-85
Balance at end of the period	253	333
Share premium account		
Balance at beginning of period	28,663	25,380
Issue of shares	7,845	25,069
Redemption of shares	-27,366	-21,786
Balance at end of the period	9,142	28,663
Other reserves		
Balance at beginning of period	49,329	27,683
Result appropriation for previous year	-6,848	21,646
Balance at end of the period	42,481	49,329
Number of issued shares		
Balance at beginning of period	333,247	319,169
Issued	34,606	98,901
Redemption	-114,929	-84,823
Balance at end of the period	252,924	333,247
Number of shares	252,924	333,247
Net Asset Value	58,502	71,477
Net Asset Value per share	231.30	214.48
Unappropriated result		
Balance at beginning of period	-6,848	21,646
Result previous year added to other reserves	6,848	-21,646
Result for the period	6,626	-6,848
Balance at end of the period	6,626	-6,848

4. Current liabilities	31 December 2019	31 December 2018	
Creditors and accrued expenses			
Interest	67	136	
Share redemptions payable to shareholders	169	22	
Purchase of investments		4	
Fund operational costs	86	115	
Management fee	75	94	
	397	371	

The creditors and accrued expenses are payable within one year.

No performance fees recorded in the reported years

The breakdown of the fund operational costs payable in the amount of Euro 86 thousand is provided below.

Fund administration fee	21	30
Remuneration of the Supervisory Board	12	30
Auditor's remuneration	40	38
Advisory costs	6	9
Other Costs	7	8
	86	115

Cash accounts

The cash accounts on the liability side of the balance sheet comprises of a debit balance on the Euro currency account as shown in below table.

Cash account	at 31 December 2019		at 31 Dece	mber 2018	
	in Local Currency	in Euro		in Local Currency	in Euro
Euro	-1,839	-1,839		-1,839	-1,839
Danish Crown	-	-		-31,742	-4,253
United States Dollar	-	-		-44,218	-38,681
Swiss Franc	-	-		-4	-4
Total		-1,839			-44,777

These cash accounts are an integral part of the Fund's currency hedging as further detailed in note 5.

Notes to the Profit and Loss account

5. Realized and unrealized movements in investments and other assets

	31 December 2019	31 December 2018
Realized movements on securities		
Realized gains / losses on securities	-2,085	15,680
Currency results on securities	1,822	-403
	-263	15,277
Unrealized movements on securities		
Change in unrealized gains / losses on securities	11,831	-19,056
Currency results on securities	-889	2,170
	10,942	-16,886

The realized and unrealized movements are a combination of gains as well as losses. In accordance with the generally accepted accounting principles in the Netherlands these gains and losses have to be reported separately. The below table provides this decomposition.

Realized movements 31 December 2019	Gains	Losses	Total
Securities	17,003	-17,266	-263
Unrealized movements 31 December 2019	Gains	Losses	Total
Securities Securities	18,643	-7,701	10,942
Realized movements 31 December 2018	Gains	Losses	Total
Securities	30,227	-14,950	15,277
Unrealized movements 31 December 2018	Gains	Losses	Total
Securities	7,599	-24,485	-16,886

Currency results on cash accounts

The Fund makes use of foreign currency cash accounts to (partially) hedge the currency exposure of its investments. During the reporting period the currency results on these cash accounts amounted to a loss of Euro 1,417 thousand (2018: loss 2,342 thousand), whilst the realized and unrealized currency result of the investments amounted to a profit of Euro 933 thousand (2018: profit 1,767 thousand). The net currency result of the Fund thus amounted to a loss of Euro 484 thousand (2018: loss 575 thousand).

6. Management costs

Management Fee

The Fund Manager is entitled to an annual management fee due by the Fund to the Fund Manager equal to 1.5% per annum of the Net Asset Value excluding (i.e. before deduction of) the accrued management fee and performance fee. The management fee accrues on a daily basis by reference to the latest Net Asset Value and is payable by the Fund in arrears as per the last business day of each month. The management fee for the year amounts to Euro 1,008 thousand (2018: 1,232 thousand).

Performance Fee

The Fund Manager is entitled to receive a performance fee of twenty per cent (20%) of the increase (if any) in the Net Asset Value per share accrued during the year for each share outstanding at the end of the relevant year, but only to the extent such increase exceeds the hurdle of 8%. The performance fee is furthermore subject to a perpetual high watermark which means that performance fee shall only be payable if, and to the extent that, the Net Asset Value per share at the end of a year is greater than the highest value of this variable which has been determined at the end of all of the preceding years. The performance fee is calculated and accrues on a daily basis. The performance fee, if any, is payable as per the last valuation day of each calendar year.

The initial issue price of Euro 100.00 per share, plus the 8% hurdle since inception amounted to Euro 195.19 at 31 December 2019. The high watermark is set to the highest Net Asset Value per share at the end of all preceding years, i.e. Euro 235.07. As the High Watermark exceeds the hurdle, the performance fee is calculated with reference to this High Watermark. The Net Asset Value per share – before performance fee – as of period-end was Euro 231.30, and thus below the High Watermark. As such there is no performance fee for the period (2018: nil).

(in Euro per share)	31 December 2019	31 December 2018
Net Asset Value (before performance fee)	231.30	214.48
Hurdle	195.19	180.73
High Watermark	235.07	235.07
Excess performance	0.00	0.00
Performance fee (20% of excess performance)	0.00	0.00
Number of shares outstanding	252,924	333,247

7. Depositary costs

In connection with the Alternative Investment Fund Manager Directive (AIFMD) that came in force on 22 July 2014, the Fund has appointed KAS Trust & Depositary Services B.V. as depositary. The depositary acts in the interest of the investors and is responsible for the safekeeping of the fund's assets and the oversight and supervision of the Fund and the management of the Fund by the Fund Manager. The depositary costs consist of the fees contractually due to the depositary for the provision of its services.

8. Fund operational costs	31 December 2019	31 December 2018
Fund administration fee and bank fees	71	106
Remuneration of the Supervisory Board	30	30
Auditor's remuneration	41	31
Advisory costs	12	4
Other costs	23	30
	177	201

Fund operational costs include all costs of legal, tax, regulatory, administrative, custody, auditing, reporting and similar services and advices provided to the Fund, the cost of the Fund Agent and Administrator, the costs of supervision of the Fund, all costs incurred in relation to the Fund's Supervisory Board and all costs of communications with and meetings of the investors.

Auditor's remuneration

The following fees were charged by KPMG Accountants N.V. to the company, its subsidiaries and other consolidated companies, as referred to in Section 2:382a (1) and (2) of the Netherlands Civil Code.

31	December	2019

	KPMG Accountants N.V.	Other KPMG network	Total KPMG
Audit of the financial statements	41	-	41
Other audit engagements	-	-	-
Tax-related advisory services	-	-	-
Other non-audit services	_	-	
	41	-	41

21	Decem	L	2010
- 41	Hecem	her	лих
91	Decem	vci	2010

	KPMG Accountants N.V.	Other KPMG network	Total KPMG
Audit of the financial statements	38	-	38
Other audit engagements	-	-	-
Tax-related advisory services	-	-	-
Other non-audit services		-	
	38	-	38

The audit fee for the financial statement for the year 2018 amounts to Euro 38 thousand which is partly offset by a reimbursement of Euro 7 thousand received from KASBANK N.V. in respect of the 2017 audit. Hence the total auditor's remuneration amounts in the reporting period amounts to Euro 31 thousand.

Comparison total expenses with expenses mentioned in the prospectus

	Actual costs	Prospectus	
Management fee	1,008	1,008	
Performance fee	-	-	
Depositary costs	131	} 301	
Fund operational costs	177	} 301	
	1,316	1,309	

The expenses in the Prospectus are based on an average Fund size of Euro 75 million and have been adjusted proportionally to the actual average Fund size in this comparison. In the Prospectus the depositary costs are not mentioned separately but are included in the Fund operational costs.

Portfolio Turnover Ratio

The portfolio turnover ratio refers to the measure of trading activity in the Fund's portfolio. The portfolio turnover rate is a percentage of the portfolio that is bought and sold in exchange for other stocks. The portfolio turnover ratio is calculated by taking the amount of new securities purchased and the amount of securities sold minus the amount for redemption and issue of own shares over the financial year. The result is expressed as a percentage of the average Net Asset Value (NAV). The average Net Asset Value is calculated, in accordance with the generally accepted accounting principles in the Netherlands, as the average of all calculated and published NAV's during the year. The portfolio turnover ratio for 2019 amounts to 145% (2018: 239%). As the portfolio turnover measure includes both the purchases as well as the sales of securities, it effectively corresponds to an average holding period of about 1.4 years, consistent with the Fund's investment strategy.

Ongoing Charges Figure

The ongoing charges figure is the total amount of costs the Fund incurred in a year, expressed as a percentage of the Fund's average Net Asset Value (NAV) for the period concerned. The changes consist of a change in calculation method and a change in the cost components that should be included in the calculation. The average Net Asset Value is now calculated as the average of all calculated and published NAV's during the year, whereas for the TER this average calculation was based on five measurement points during the year. The performance related fees are excluded from the ongoing charges figure and are expressed separately as a percentage of the Fund's average Net Asset Value (NAV) for the period concerned. The resulting OCF for 2019 is 1.97% (2018: 1.92%). The resulting percentage of the performance fee for 2019 is nil % (2018: nil%).

Remuneration policy

The Fund itself has no employees. The management of the Fund is entrusted to the Fund Manager being LSP Advisory B.V. As such the remuneration policy is determined at the level of the Fund Manager. The Fund Manager has implemented the AIFMD regulations regarding remuneration and has established a compliant remuneration policy. The objective of this remuneration policy is to motivate and retain the investment managers and other employees. The remuneration policy of the Fund Manager is designed such that it is consistent with and promotes sound and effective risk management and does not encourage risk-taking in a manner inconsistent with the risk policy of the Fund. The remuneration policy is reviewed on annual basis and will be amended from time to time to remain compliant with applicable regulations and to abide by social norms. The remuneration consists of a fixed and a variable component. The variable remuneration is linked to the performance of the Fund as well as to the individual targets of the staff members.

Remuneration of the Fund Manager's staff

During the year 2019 the Fund Manager paid Euro 0.9 million (2018: 0.8 million) to its staff members. Of this amount Euro 0.8 million (2018: 0.8 million) was fixed remuneration and Euro 40 thousand (2018: 38 thousand) was variable.

Of the total remuneration referenced above an amount of Euro 0.6 million (2018: 0.6 million) related to the directors of the Fund Manager. This consists of a fixed remuneration of Euro 0.6 million (2018: 0.6 million) and Euro nil of variable compensation for the period (2018: nil).

In total 6 staff members worked in part or fully for the Fund. The total remuneration of these staff members that is attributed to managing the Fund for the period amounts to Euro 0.4 million (2018: 0.5 million), such amount being allocated on the basis of the average Assets under Management of the various activities of LSP Advisory B.V. The tables on the next page show the breakdown of the remuneration of the staff members attributed to the management of the Fund for the current and prior period. For the year 2019 the allocation to the Fund amounts to 50.8% (2018: 59.0%) of the total remuneration.

2019	Beneficiaries	Fixed	Variable	Total
		remuneration	remuneration	Remuneration
Directors	2	289,802	-	289,802
Identified staff	1	16,181	6,299	22,480
Other employees	3	108,211	14,170	122,381
Total	6	414,194	20,469	434,663

2018	Beneficiaries	Fixed	Variable	Total
		remuneration	remuneration	Remuneration
Directors	3	330,412	-	330,412
Identified staff	1	14,217	7,314	21,531
Other employees	3	114,860	15,343	130,203
Total	7	459,489	22,657	482,146

Remuneration of the Supervisory Board

The total of remuneration for the members of the Supervisory Board for the period amounts to Euro 30 thousand (2018: 30 thousand).

Supervisory Board member	31 December 2019	31 December 2018
Pauline Bieringa	18	18
Onno Paymans	12	12
	30	30

Risk factors and risk management

An investment in the Fund involves certain risks and uncertainties relating to the Fund's structure and investment strategy. The Fund has exposure to the following risks from financial instruments:

- Market risks
- Liquidity risk
- Counterparty risk, including settlement risk
- Operational risks, including preservation and legal and tax compliance risks

The Fund Manager applies a comprehensive process based on qualitative and quantitative risk measures to assess the risks of the Fund entailing a standard monitoring process which consists of pre-defined monitoring items and cycles. The overall exposure of the Fund is calculated by means of the Value-at-Risk (VaR) methodology. The Value-at-Risk methodology provides a measure of the potential loss that could arise over a given time interval under normal market conditions, and at a given confidence level. During the year of 2019 no risk limits of the Fund have been exceeded nor were they likely to be exceeded.

The Fund Manager has been given a discretionary authority to manage the assets in accordance with the Fund's investment objectives. Compliance with the investment restrictions and the composition of the portfolio is monitored by the Fund Manager on a daily basis.

Market Risk

The prices of financial instruments on the financial markets in general and more specifically the prices of financial instruments in the portfolio can increase or decrease as a result of a multitude of factors like expectations of economic growth, inflation and price movements of goods and foreign currencies. In addition, the value of the portfolio can vary due to, for example, political and monetary developments. Market risks are increased as a result of limiting the geographic scope of the Fund to Europe (and in part to the United States) as well as the Fund's concentrated sector portfolio. The Fund manager distinguishes the following market risks: (i) price volatility, (ii) concentration risk, (iii) foreign currency risk and (iv) interest rate risk, which are discussed in further detail below.

(i) Price volatility

The stock prices of companies involved in the life sciences industry have been and will likely continue to be volatile. Stock prices and their related financial instruments (e.g. warrants) could be subject to wide fluctuations in response to a variety of factors, including the following:

- General market fluctuations (including the parameters used for valuation of warrants);
- Actual or anticipated variations in companies' operating results;
- Announcements of technological innovations by competitors;
- Changes in financial estimates by securities analysts;
- Changes in the market valuations of life sciences companies;
- Legal or regulatory developments affecting companies in the life sciences industry;
- Announcement by life sciences companies or their competitors of significant acquisitions, strategic partnerships,
 joint ventures or capital commitments; or
- Additions or departures of key personnel.

Many life sciences companies do not or in the future might not have earnings. As a result, the trading prices of life sciences companies may decline substantially and valuations may not be sustained. Any negative change in the public's perception of the prospects of life sciences companies, generally could depress the stock prices of a particular company regardless of its results. Other broad market and industry factors may decrease the stock price of life sciences stocks, regardless of their operating results.

Market fluctuations, as well as general political and economic conditions such as recession or interest rate or currency rate fluctuations, also may decrease the market price of life sciences stocks. Given the investment objective of the Fund and its inherent sector focus, the price volatility risk is in principle not managed by the Fund Manager.

(ii) Concentration risk

The Fund endeavours to create a concentrated portfolio of life sciences investments that are diversified by sub-sector (indication area or technology), geographic location, type of investment (IPOs, rights offerings, follow-on offerings, PIPEs, direct equity offerings, open market transactions, etc.), business model, area of focus, stage of development, etc. in order to achieve a high level of risk diversification. However, subject to the investment restrictions, investments may be weighted to certain indication and/or technologies and in certain geographic markets within Europe. Events that impact a specific investment, a specific sub-sector or a region may have an impact on the Fund's performance. The investment restrictions put an upper limit to the maximum allocation to a single portfolio company. Furthermore the Fund Manager monitors the concentration levels on a daily basis and will rebalance the portfolio if so required. As at 31 December 2019 the 5 single largest holdings account for 60% of the Net Asset Value of the Fund (year-end 2018: 41%).

(iii) Foreign currency risk

The Fund invests in life sciences companies in various countries. The investments may be dominated in currencies other than Euro and the value of these currencies may fluctuate. Thus, investors in principle will be subject to fluctuations in currency exchange rates. These fluctuations may have a positive or a negative effect on the Net Asset Value. The Fund Manager can make use of a range of financial instruments to (partially) hedge the various currency exposures that result from the portfolio investments. During the reporting period the currency risk of the British Pound, Danish Crown, Swedish Crown and United States Dollar was largely hedged by contrary positions on the respective foreign currency cash accounts. Prior to year end 2019, these offsetting positions were unwinded. Early January 2020, the foreign currency hedge was re-established.

Net currency exposure	at 31 December 2019		at 31 Dece	mber 2018
	in Local Currency	in Euro	in Local Currency	in Euro
Danish Crown	-	-	-29	-4
Swedish Crown	33,483	3,186	-	1
Swiss Franc	-	-	-4	-4
United States Dollar	36,506	32,522	4,132	3,615

(iv) Interest rate risk

The Fund has no significant exposure to interest rate risk, since all cash accounts have floating interest rates and the Fund does not hold any fixed income securities.

Liquidity risk

Liquidity risk is the risk that the Fund will encounter difficulty in meeting obligations arising from its financial liabilities – including redemptions of shares – that are settled by delivering cash or another financial asset, or that such obligations will have to be settled in a manner disadvantageous to the Fund. The Fund Manager actively monitors the maximum possible share redemptions in relation to the Fund's cash position and the level of liquidity of securities in the portfolio and will take corrective action if so required.

Counterparty risk

The Fund can be subject to the risk of the inability or refusal of dealers, brokers, clearing and payment institutions, custodians, principals or other service providers, issuing entities or other counterparties to its transactions to duly and timely perform under such services or transactions. Any such shortcoming, failure or refusal, whether due to insolvency, bankruptcy or other causes, could subject the Fund to substantial losses. The Fund Manager mitigates these risks by reviewing the creditworthiness and reliability of all service providers and counterparties and only enters into transactions with those parties that the Fund believes to be creditworthy and reliable. All cash balances, amounting to a net Euro 794 thousand as at 31 December 2019 (2018: 566 thousand), are held with the KAS BANK N.V. FitchRatings has upgraded KAS BANK N.V.'s (per 3 October 2019) Long- and Short-Term Issuer Default Ratings (IDRs) to 'A+' and 'F1', respectively. The outlook on the Long-Term IDR is Stable.

In respect of securities lending transactions, the Fund runs the risk that KAS Bank N.V. as borrower of the securities cannot comply with its obligations to return the securities it borrowed from the Fund on the agreed date or furnish the requested collateral. Investors should take into account that: if KAS Bank N.V. fails to return the securities it borrowed from the Fund, there is a risk that the value of the collateral received may be less than the value of the securities lent to KAS Bank N.V. and delays in returning the securities borrowed from the Fund may have an adverse effect on the Fund's capacity to meet its own obligations in relation to any sales transactions of such securities. Generally, securities lending transactions are entered into to enhance the Fund's overall performance however, an event of failure or default by the borrower may adversely affect the Fund's performance.

Settlement risk

The Fund can be subject to the risk that settlement through a payment system is unable to take place as expected because payment or delivery of the financial instruments is not on time or does not happen at all. The Fund mitigates this risk by conducting most of its settlements through a broker and ensuring that a trade is settled only when both parties have fulfilled their contractual settlement obligations.

Operational risks

Operational risk concerns the risk that the Fund will incur financial losses due to amongst others operational errors, negligence and/or fraud. In general the Fund manages this risk through an adequate administrative organization including segregation of duties and internal controls, which cover these risks.

Preservation risk

To safeguard the assets of the Fund, the Fund uses an independent custodian. Preservation risk is the risk that the assets of the Fund are lost as a result of, among other things, negligence, insolvency or fraudulent actions of the custodian. To monitor and mitigate this risk, the Fund Manager will periodically review the ISAE 3402 Type II report

as received from the custodian to assess whether the relevant administrative organization and internal controls are adequate.

Legal and tax compliance risks

Changes in tax legislation in any of the countries in which the Fund has investments, or changes in tax treaties negotiated by those countries, could adversely affect the returns from the Fund to its investors. In the event that the Fund no longer complies with the requirements of a tax-exempt investment fund, the Fund might be subject to Dutch corporate income tax. The Fund Manager, in consultation with its tax and legal advisors, monitors compliance with the relevant rules and regulations.

LSP LIFE SCIENCES FUND N.V. ANNUAL REPORT 2019

Transactions with related parties

The Fund Manager, LSP Advisory B.V. qualifies as a related party. In the reporting period the Fund Manager received

a management fee of Euro 1,008 thousand (2018: 1,232 thousand) and a performance fee of Euro nil is due (2018:

nil). Employees of the Fund Manager, LSP or its affiliates participate in the Fund against a market price.

Soft dollar arrangements

The Fund will not enter into arrangements with any party regarding kickback payments. Third parties may in relation

to the execution of orders by them on behalf of the Fund provide products and services to the Fund manager. During

the reporting period the Fund's transactions were conducted under execution-only arrangements with its brokers and

the Fund manager has assessed that it received no soft dollar arrangement during 2019 (2018: none)

Subsequent events

Economic expectations and prospects for capital markets have been revised sharply downwards in the first quarter of

2020 due to the spread of the COVID-19 (commonly referred to as 'Corona') virus. Extensive measures have been

taken worldwide to contain the virus. It is clear that these measures will have a huge impact on the economy. Stock

markets have fallen by more than 20% worldwide and major interest rates have fallen. Central bankers and

governments have announced measures to mitigate the economic impact of the COVID-19 virus. The further course

of the virus will determine how long the measures will remain in effect. These developments have a major impact on

society and economies. This will undoubtedly affect the Fund's financial position and results by 2020. This mainly

relates to instruments that are valued at fair value (such as investments). The Director follows developments closely.

Given the uncertainties and successive developments, the Director cannot yet provide a reliable estimate of the

quantitative impact for the Fund.

Amsterdam, 2 April 2020

The director

LSP Advisory B.V.

OTHER INFORMATION

Statutory income allocation

According to article 22 of the Articles of Association, the Fund Manager will determine which part of the profit will be retained; the remainder of the profit will be at the disposal of the general meeting of shareholders.

Distributions policy

As the investment objective of the Fund is to achieve capital appreciation, frequent and regular distribution of profits or other net proceeds by the Fund are not intended nor anticipated. All net proceeds will in principle be reinvested and the Fund Manager will exercise its right to add profits of the Fund to the Fund's reserves.

INDEPENDENT AUDITOR'S REPORT



Independent auditor's report

To: the General Meeting of Shareholders and the Supervisory Board of LSP Life Sciences Fund N.V.

Report on the audit of the financial statements 2019 included in the annual report

Our opinion

In our opinion the accompanying financial statements give a true and fair view of the financial position of LSP Life Sciences Fund N.V. as at 31 December 2019 and of its result and its cash flows for the year then ended in accordance with Part 9 of Book 2 of the Dutch Civil Code.

What we have audited

We have audited the financial statements 2019 of LSP Life Sciences Fund N.V. (the Fund) based in Amsterdam.

The financial statements comprise:

- 1 the balance sheet on 31 December 2019;
- 2 the profit and loss account for the year 2019;
- 3 the cash flow statement for the year 2019; and
- 4 the notes comprising a summary of the accounting policies and other explanatory information.

Basis for our opinion

We conducted our audit in accordance with Dutch law, including the Dutch Standards on Auditing. Our responsibilities under those standards are further described in the 'Our responsibilities for the audit of the financial statements' section of our report.

We are independent of LSP Life Sciences Fund N.V. in accordance with the 'Verordening inzake de onafhankelijkheid van accountants bij assurance-opdrachten' (ViO, Code of Ethics for Professional Accountants, a regulation with respect to independence) and other relevant independence regulations in the Netherlands. Furthermore, we have complied with the 'Verordening gedrags- en beroepsregels accountants' (VGBA, Dutch Code of Ethics).

We believe the audit evidence we have obtained is sufficient and appropriate to provide a basis for our opinion.



Audit approach

Summary

Materiality

- Materiality of EUR 585,000
- 1% of total shareholders' equity
- Misstatement threshold of EUR 29,250

Key audit matter

- Existence and valuation of investments
- Accuracy of investment income

Opinion

Unqualified opinion

Materiality

Based on our professional judgement we determined the materiality for the financial statements as a whole at EUR 585,000 (2018: EUR 714,000). The materiality is determined with reference to total shareholders' equity. The equity of the fund represents the value that an investor could obtain if the shares of the fund will be sold. Changes in the value of investments form a relevant part of the investment income and thus of the result of an investment entity. Due to the dependency on value changes both the total revenues and the profit before tax are inherently volatile and therefore less suitable as benchmark for determining materiality. We have also taken into account misstatements and/or possible misstatements that in our opinion are material for the users of the financial statements for qualitative reasons.

We agreed with the Supervisory Board that misstatements in excess of EUR 29,250 which are identified during the audit, would be reported to them, as well as smaller misstatements that in our view must be reported on qualitative grounds.

Audit scope in relation to fraud

In accordance with the Dutch standards on auditing we are responsible for obtaining a high (but not absolute) level of assurance that the financial statements taken as a whole are free from material misstatement, whether caused by fraud or error.

As part of our risk assessment process we have evaluated events or conditions that indicate an incentive or pressure to commit fraud or provide an opportunity to commit fraud ('fraud risk factors') to determine whether fraud risks are relevant to our audit.



We communicated identified fraud risks throughout our team and remained alert to any indications of fraud throughout the audit.

In accordance with the auditing standard we evaluated the fraud risks that are relevant to our audit:

- revenue recognition, in relation to (a presumed risk); and
- management override of controls (a presumed risk).

After due consideration, we concluded that the presumed risk of fraud for revenue recognition is not present since the Fund has no significant income other than unrealized and realized movements in investments and other assets.

Our audit procedures included an evaluation of the design and implementation of internal controls relevant to mitigate these risks and substantive audit procedures, including detailed testing of high risk journal entries and evaluation of management bias. In determining the audit procedures we will make use of the Fund's evaluation in relation to fraud risk management (prevention, detections and response), including the set-up of ethical standards to create a culture of honesty.

We communicated our risk assessment and audit response to management and the Supervisory Board. Our audit procedures differ from a specific forensic fraud investigation, which investigation often has a more in-depth character.

Our procedures to address fraud risks did not result in the identification of a key audit matter.

We do note that our audit is based on the procedures described in line with applicable auditing standards and are not primarily designed to detect fraud.

Audit scope in relation to non-compliance with laws and regulations

We have evaluated facts and circumstances in order to assess laws and regulation relevant to the Fund.

We identified laws and regulations that could reasonably be expected to have a material effect on the financial statements based on our general understanding and sector experience, through discussion with relevant management and evaluating the policies and procedures regarding compliance with laws and regulations.

We communicated identified laws and regulations throughout our team and remained alert to any indications of non-compliance throughout the audit. The potential effect of these laws and regulations on the financial statements varies considerably:

— Firstly, the Fund is subject to laws and regulations that directly affect the financial statements including taxation and financial reporting (including related Fund legislation). We assessed the extent of compliance with these laws and regulations as part of our procedures on the related financial statement items.



 Secondly, the Fund is subject to many other laws and regulations where the consequences of non-compliance could have an indirect material effect on amounts recognized or disclosures provided in the financial statements, or both, for instance through the imposition of fines or litigation.

We identified the following areas as those most likely to have such an indirect effect:

- The requirements by or pursuant to the Act on Financial Supervision (Wet op het financieel toezicht).
- The anti-money laundering laws and regulations.

Auditing standards limit the required audit procedures to identify non-compliance with laws and regulations that have an indirect effect to inquiring of relevant management and inspection of regulatory and legal correspondence, if any. Through these procedures, we did not identify any additional actual or suspected non-compliance other than those previously identified by the Fund in each of the above areas. We considered the effect of actual or suspected non-compliance as part of our procedures on the related financial statement items.

Our procedures to address compliance with laws and regulations did not result in the identification of a key audit matter.

We do note that our audit is not primarily designed to detect non-compliance with laws and regulations and that management is responsible for such internal control as management determines is necessary to enable the preparation of the financial statements that are free from material misstatement, whether due to errors or fraud, including compliance with laws and regulations.

The more distant non-compliance with indirect laws and regulations (irregularities) is from the events and transactions reflected in the financial statements, the less likely the inherently limited procedures required by auditing standards would identify it. In addition, as with any audit, there remained a higher risk of non-detection of irregularities, as these may involve collusion, forgery, intentional omissions, misrepresentations, or the override of internal controls.

Audit scope on Outsourced Business Processes

The Fund has no employees and its portfolio management and risk management is therefore carried out by LSP Advisory B.V. The financial and investment administration is outsourced to an external service provider, KAS BANK N.V. Consequently, the Fund is primarily dependent on KAS BANK N.V. for generating financial information and drafting the financial statements.

We are responsible for obtaining an understanding of the nature and significance of the services provided by LSP Advisory B.V. and KAS BANK N.V. Based on this assessment we identify the risks of material misstatement and design audit procedures to address these risks. As part of our risk assessment we made use of the procedures performed by the external auditor of KAS BANK N.V. in relation to the relevant administrative organisation and internal controls. The outcome of these procedures is included in the ISAE 3402 type II report of KAS BANK N.V.



Our key audit matters

Key audit matters are those matters that, in our professional judgement, were of most significance in our audit of the financial statements. We have communicated the key audit matter to the Supervisory Board. The key audit matter is not a comprehensive reflection of all matters discussed.

This matter was addressed in the context of our audit of the financial statements as a whole and in forming our opinion thereon, and we do not provide a separate opinion on this matter.

Existence and valuation of investments

Description

The investments of the Fund comprise 99% of the balance sheet total. These investments are valued at fair value based on market information. Therefore, the valuation of the investments has a significant impact on the financial results of the Fund. The determination of the fair value is disclosed on page 16. We assess the risk of a material misstatements in the valuation of the investments as low due to the fact that the entire portfolio consists of liquid, listed investments which are traded on an active market. Due to the amount of the investments in relation to the financial statements as a whole we identify the existence and valuation of investments as a key audit matter.

Our response

Our audit procedures consisted of the following:

- determining the existence of the investments by obtaining an external confirmation from the independent custodian; and
- determining that the valuation used for the investments is based on the method which is defined for the relevant investment category. We have compared the used valuations for the investments with our independently determined valuation which is based on observable market prices. In performing these procedures we have used our valuation specialists.

Furthermore we assessed whether the disclosure in the financial statements on pages 16, 19 and 20 is in accordance with Dutch GAAP.

Our observation

The outcome of our procedures is that the investments exist and we observed that the Fund's valuation of the investments resulted in an acceptable valuation in the financial statements. The disclosure in the financial statements on pages 16, 19 and 20 is in accordance with Dutch GAAP.



Accuracy of investment income

Description

The investment income consists mainly of 'realized movements in investments and other assets' and 'unrealized movements in investments and other assets'. The investment income is based on the accounting policies as described in the notes on the financial statements. The investment income largely determines the performance of the Fund and has therefore a significant effect on the overall view presented by the financial statements. For that reason we consider the accuracy of the investment income as a key audit matter.

Our response

Our audit procedures consisted of the following:

- we have assessed the accuracy of the realized movements on securities by substantively testing a sample of sales transactions, by reconciling the proceeds of the sale to the bank receipt and recalculating the realized gain or loss on the transaction;
- we have assessed the accuracy of the unrealized movements on securities by reconciling the unrealized gains or losses to the audit evidence as obtained for the existence and valuation of investments (as described in the key audit matter 'Existence and valuation of investments'); and
- we have assessed the design and implementation of the controls with respect to investment income at the external service organization KAS BANK N.V.

Furthermore we assessed whether the disclosure in the financial statements on pages 18 and 24 is in accordance with Dutch GAAP.

Our observation

Based on our procedures performed we conclude that the investment income has been recognized accurately and that disclosure in the financial statements on pages 18 and 24 is in accordance with Dutch GAAP.

Report on the other information included in the annual report

In addition to the financial statements and our auditor's report thereon, the annual report contains other information.

Based on the following procedures performed, we conclude that the other information:

- is consistent with the financial statements and does not contain material misstatements; and
- contains the information as required by Part 9 of Book 2 of the Dutch Civil Code.

We have read the other information. Based on our knowledge and understanding obtained through our audit of the financial statements or otherwise, we have considered whether the other information contains material misstatements.



By performing these procedures, we comply with the requirements of Part 9 of Book 2 of the Dutch Civil Code and the Dutch Standard 720. The scope of the procedures performed is less than the scope of those performed in our audit of the financial statements.

The Director is responsible for the preparation of the other information, including the information as required by Part 9 of Book 2 of the Dutch Civil Code.

Report on other legal and regulatory requirements

Engagement

We were engaged by the General Meeting of shareholders as auditor of LSP Life Sciences Fund N.V. as of the audit for the year 2011 and have operated as statutory auditor ever since that financial year.

No prohibited non-audit services

We have not provided prohibited non-audit services as referred to in Article 5(1) of the EU Regulation on specific requirements regarding statutory audits of public-interest entities.

Description of responsibilities regarding the financial statements

Responsibilities of the Director and the Supervisory Board for the financial statements

The Director is responsible for the preparation and fair presentation of the financial statements in accordance with Part 9 of Book 2 of the Dutch Civil Code. Furthermore, the Director is responsible for such internal control as management determines is necessary to enable the preparation of the financial statements that are free from material misstatement, whether due to fraud or error.

As part of the preparation of the financial statements, the Director is responsible for assessing the Fund's ability to continue as a going concern. Based on the financial reporting frameworks mentioned, the Director should prepare the financial statements using the going concern basis of accounting unless the Director either intends to liquidate the Fund or to cease operations, or has no realistic alternative but to do so. The Director should disclose events and circumstances that may cast significant doubt on the Fund's ability to continue as a going concern in the financial statements.

The Supervisory Board is responsible for overseeing the Fund's financial reporting process.

Our responsibilities for the audit of the financial statements

Our objective is to plan and perform the audit engagement in a manner that allows us to obtain sufficient and appropriate audit evidence for our opinion.

Our audit has been performed with a high, but not absolute, level of assurance, which means we may not detect all material errors and fraud during our audit.



Misstatements can arise from fraud or error and are considered material if, individually or in the aggregate, they could reasonably be expected to influence the economic decisions of users taken on the basis of these financial statements. The materiality affects the nature, timing and extent of our audit procedures and the evaluation of the effect of identified misstatements on our opinion.

A further description of our responsibilities for the audit of the financial statements is located at the website of de 'Koninklijke Nederlandse Beroepsorganisatie van Accountants' (NBA, Royal Netherlands Institute of Chartered Accountants) at: http://www.nba.nl/ENG oob 01

This description forms part of our independent auditor's report.

Amstelveen, 2 April 2020

KPMG Accountants N.V.

J.J.A. van Nek RA

STATEMENT OF THE DEPOSITARY

Considering that

- KAS Trust & Depositary Services B.V. ("the depositary") is appointed to act as depositary of **LSP Life Sciences**Fund N.V. ("the fund") in accordance with section 21(1) of the Alternative Investment Fund Managers Directive (2011/61/EU) (the "AIFM Directive");
- Such appointment and the mutual rights and obligations of the fund manager and the depositary of the fund have been agreed upon in the depositary agreement dated 22 July 2014 between such parties, including the schedules to that agreement (the "depositary agreement");
- The depositary issues this statement exclusively to the fund manager in relation to the activities of the fund manager and relates to the period 1 January 2019 up to and including 31 December 2019, ("the reporting period").

Responsibilities of the depositary

The depositary acts as a depositary within the meaning of the AIFM Directive and provide its services in accordance with the AIFM Directive, the EU implementing regulation, applicable Dutch laws and regulations and the policy rules issued by the European Securities and Markets Authority and the Netherlands Authority for the Financial Markets (the "regulations"). The responsibilities of the depositary have been described in the depositary agreement and include, in addition to the safekeeping, recordkeeping and ownership verification tasks (as defined in article 21(8) AIFM Directive), several monitoring and oversight tasks (as defined in article 21(7) and 21(9) AIFM Directive):

- Monitoring of the fund's cash flows, including identification of significant and inconsistent cash flows and reconciliation of the cash flows with the fund's administration;
- Ensuring that the sale, issue, re-purchase, redemption, cancellation and valuation of units or shares of the fund are carried out in accordance with the applicable national law and the fund documentation;
- Ensuring that in transactions involving the fund's assets any consideration is remitted to the fund within the usual time limits;
- Ensuring that the fund's income is applied in accordance with the applicable national law and the fund documents;
- Monitoring whether the fund is managed in compliance with the investment restrictions and leverage limits as
 defined in the fund documentation.

Statement of the Depositary

The depositary has carried out such activities during the reporting period as considered necessary to fulfil its responsibilities as depositary of the fund. The depositary is of the opinion that, based on the information made available to it and the explanations provided by the fund manager, in all material respects, the fund manager has carried out its activities which are in scope of the monitoring and oversight duties of the depositary, in accordance with the regulations and the fund documentation.

Miscellaneous

This statement does not create, and is not intended to create, any right for a person or an entity that is not a party to the depositary agreement.

Amsterdam, 2 April 2020

KAS Trust & Depositary Services B.V.